



Partially finished outbuilding on West




Pillar at entry point and drive looking NE




Poor photo of internal building due to glare




Rear of outbuilding of Anchor Paddock West elevation




Retaining wall adjacent to swimming pool




Retaining wall and end of outbuilding extension NW




Retaining wall and fence line looking north




Retaining wall and view of greenhouse



Retaining walls on Northern side




Roof lights on North Elevation




SE Corner of White barn looking East




Space between outbuildings with air con West



Swimming pool looking South



Tree house parking area




Tree house visible through gate



Tree house with removal van in foreground




View inside building in Western Corner



View looking along the front South Elevation



View looking East across front of White Barn




View looking SE from driveway



View north with garage in foreground




View of connecting corridor to White Barn



View of second driveway W to E looking E



View of second driveway W to E looking S



View of South from Western Corner